
# Devoran School Your Choice Funding Gardening Club



#### The aims of our project are to:

- Encourage children to take an interest in gardening, thereby providing a basic horticultural knowledge on which to build in later years;
- Contribute towards providing an innovative learning environment for pupils and a useful community resource;
- Encourage the children themselves to have a say in the kind of garden project they want, to help submit outline plans or designs, and to help create and maintain the garden;

#### The aims of our project are to:

- Increase levels of wellbeing amongst the children and parents in our community;
- Give children an awareness of where foods come from and how to become sustainable by looking after the local environment;
- Teach children the important role they have in helping to mitigate climate change by becoming self-sufficient;
- Getting the children out into the community to help combat loneliness.

#### In order to achieve these aims, we will require the following items:

Raised beds for elder members of the community to access them

• Seeds / bulbs Soil

• Compost bin Blood, fish and bone

• Forks Trowels

• Greenhouse Pots

• Storage Box for equipment

• Gardening gloves

Kneelers

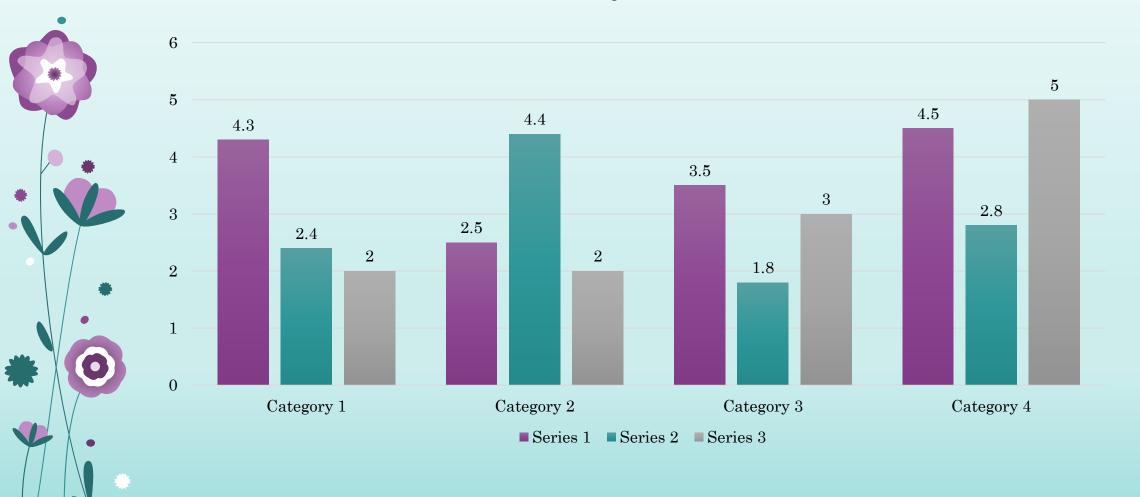
Hose



We are hoping that, within time, we will set up a community herb box that all the community can use and help to look after. We are also hopeful that we will have members of the community that would like to come and share their knowledge of gardening to help us in the after-school clubs. With on average 20 children attending the club on a given day, we feel that this project will reach far out into the community and could even link to other community events such as the Meet and Eat (they could even use our herbs!)

We are also really keen on working with pillars in the community such as Devoran Gardening Club and other members of the community who we know have had careers or keen interests in horticulture.

#### Title and Content Layout with Chart




#### Two Content Layout with Table



- Second bullet point here
- Third bullet point here

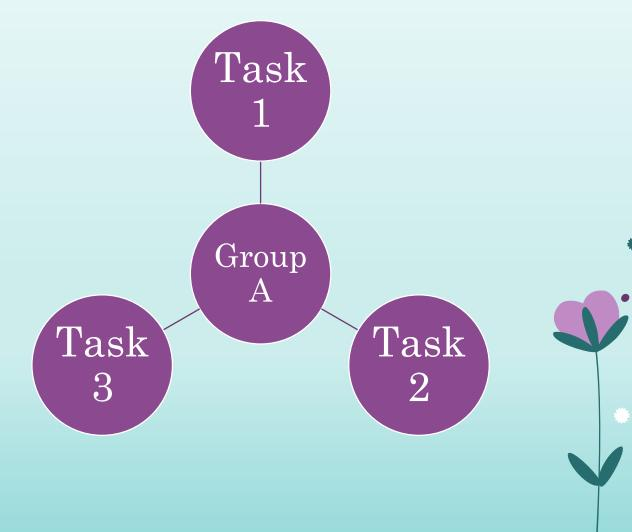
Class	Group 1	Group 2
Class 1	82	95
Class 2	76	88
Class 3	84	90







### Two Content Layout with SmartArt

- First bullet point here
- Second bullet point here
- Third bullet point here






# Add a Slide Title - 1



# Add a Slide Title - 2





Add a Slide Title - 3



Add a Slide Title - 4

